DESIGN OF OPTIMIZED AES WITH FAULT DETECTION COUNTERMEASURE

¹Associate Professor, ²M.Tech (DSCE), Department of ECE, College Of Engineering, JNTUH, Kukatpally, Hyderabad, Telangana state, India.

Abstract: Cryptography could be a methodology that has been developed to confirm security of messages and transfer of knowledge. Advanced encoding normal (AES) is that the initial selection for several essential applications. The AES could be a Federal informatics normal (FIPS) that is cryptological rule wont to defend electronic knowledge. Implementations of the Advanced encoding normal (AES) have speedily grownup in numerous applications together with telecommunications, finance and networks that need low power consumptions, low value style, less delay and particularly it ought to be additional secured. during this paper, the implementation details of the AES 128-bit encoding and cryptography ar given. space needed, Delay, Power for standard encoding and cryptography is calculated. to scale back space needed and Delay, we've done the parallel implementation of S-box and space, Delay is compared with the standard encoding. we tend to conduct a fault injection attack and fault detection. to safeguard AES, we tend to apply projected Fault Detection theme to AESencoding structure and compare its space, outturn and Frequency and Results show that the parameters like space, Throughput, Frequency are *improved*.

Index Terms: Advanced Encryption Standard (AES), Countermeasure, Decryption, Encryption.

I. INTRODUCTION

The National Institute of customarys and Technology (NIST) standardized the Advanced coding Standard. The AES is Federal IP customary that is cryptologic rule wont to defend electronic information. The AES rule may be a cruciate block cipher that may encode (encipher) and rewrite (decipher) data. coding converts information to AN unintelligible kind referred to as cipher-text. coding of the cipher-text converts the information back to its original kind, that is termed plaintext. The AES rule is capable of victimization cryptologic keys of 128, 192, and 256 bits to encode and rewrite information. cruciate key cryptography uses a shared key in each sender and receiver ends throughout coding and coding for secure communications.

For the drawbacks of the previous symmetric-key cryptologic standards like the DES and also the 3DES, they need been replaced by the Advanced coding customary (AES). The AES was accepted by the National Institute of Standards and Technology (NIST) in 2001 and since its acceptance, it's been utilised during a sort of security strained applications. numerous hardware implementation architectures of AES rule are planned and their performances area unit evaluated and to form AES secured, many Countermeasures are planned. during this paper, coding and coding method of AES 128-bit rule is enforced. Then Area, Delay and Power area unit calculated for this standard AES coding and coding. so as to decrease space and delay we've done parallel implementation of S-box. By victimization multiple copies of S-box has been enforced for the Sub computer memory unit Operation in S-box. And Results show that the world needed and Delay has been reduced. Fault attack injection and fault detection is conducted and waveforms area unit shown for fault injection and detection. Then we have a tendency to apply planned Fault detection theme to AES coding Structure. The fault is detected by the fault indication flag. Then the parameters like space, Frequency and turnout area unit compared with previous work done on detection schemes.

Results show that these all parameters are improved. The rest of the paper is organized as follows: the fundamental structure of AES is given in section II. The encoding and secret writing method of AES is explained in section II. Section III offers details regarding projected work. AES implementation results ar given in section IV. Section V concludes the paper followed by the references.

II. AES ALGORITHM

The Advanced encoding customary (AES) could be a stellate key block cipher. knowledge is encrypted or decrypted in blocks of sixteen bytes. The state is manipulated internally throughout avariable variety of rounds. There ar ten, twelve or fourteen rounds needed for cipher keys of length 128, 192 or 256 bits severally.

A. AES Encryption:

AES cipher info by repeatedly victimisation four sorts of knowledge transformations: SubBytes, ShiftRows, MixColumns and AddRoundKey whereas the ultimate spherical doesn't have the MixColumns transformation [2]. every spherical contain four transformations (linear and non linear) known as Layers. every spherical has spherical key derived from original key. spherical transformation and its steps generate intermediate knowledge known as States. State thought of as rectangular array of bytes with four rows and no. of columns that rely on size of key length. If Key length is 128 bit then Key organized in 4*4 matrix.

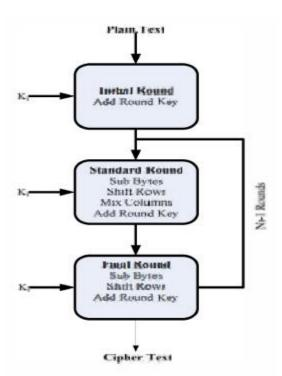


Fig.1. AES Encryption Structure

1) SubByte transformation:

This is the sole non linear a part of formula assures resistance to differential and linear cryptology attacks. This transformation accommodates S-box that is applied to every computer memory unit component of state (16 computer memory unit block) severally and has three completely different steps:

a) Inversion

- b) A mathematician field linear mapping
- c) S-box constant

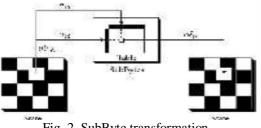


Fig. 2. SubByte transformation

a) Inversion:

In this operation of S-box.inverse is computed in 8bit Evariste Galois field. GF (28) .the computer memory unit 00000000 has no inverse and 00000000 is employed in situ of its inverse. Assume X7X6X5X4X3X2X1X0 computer memory unit that comes up from inversion Y7Y6Y5Y4Y3Y2Y1Y0 represent eight part column vector with right binary bit Yo in prime position. This operation provides resistance against linear and differential cryptology attack.

b) GF linear mapping:

At this pt. y vector is multiplied by constant matrix and column vector (0, 1, 1, 0, 0, 0, 1, 1) is added yielding vector $Z_7Z_6Z_5Z_4Z_3Z_2Z_1Z_0$.

c) S-Box table:

It is basic part of even key algorithms. It performs substitution. S-Box typically enforced as search table. every of 256 doable computer memory unit prices is remodeled totally different} computer memory unit value with the SubBytes transformation that is full permutation that means that each part gets modified and every one 256 doable components ar delineate a results of amendment in order that no 2 different computer memory units ar modified to same byte. The subbyte transformation allotted by S-Box is most time intense procedure in AES. The strength of cryptanalytic algorithms is set by non linear S-Boxes.

	1	11.	3	14	4	5	1	1		4	. 4	1	4	11	100	4
0	32	R	11	70	1	et	12	G	X	22	37	23	12	6	10	75
1	16	13	12	74		11	47	10	al	:4	3	4	3	.4	32	1
2	27	t	15	20	'n.	11	ft	C	11	32	21	1	12	d	1	D
3	34	C	12	63	13	10	55	<u>s</u>	27	12	30	22	-	25	32	3
8	114	25	34	1-	11	10	**	10	1.1	- 12	h	15	14	10	1	10
5	33	15	33	ed	20	1:	Ł1	法	31	23	32	59	11	-1	3.	:1
5	10	d	23	It	-3	41	=	統	-	10	02	3	50	×	*	1
t	5	15	11	21	42	4e	27	fi.	14	58	1-	2	30	n	5	1
8	33	33	1:	ex.	7	57	66	15	24	37	76	34	34	x	19	7)
3	50	25	41	ak	22	24	32	X	45		si.	14	24	54	3L	11
5.	H	:3	18	16	14	11	57	10	-7	11		-42	41	U.	4	24
1	20	G	.7	64	34	15	-	87	32			**	11	1		92
2	2.1	72	75	21-	1	43	14	15		111	74	1	4	i.	34	3
2	.9			14	14	-	£	Uk.	22	h	1	84	4	41	Id	12
ε	2.	15	11	ш	5)	45	24	5	20	32	\$2	3	20	55	13	t
	.9	43	24	ml	r.	12	65	12	4	11	24	110	15	*	10	14

Fig.3. Sbox Substitution table

2) ShiftRows transformation:

It is linear transformation. This provides resistance against truncated differential and saturation attacks. The ShiftRows transformation could be a circular shifting operation on the rows of the state with totally different numbers of bytes. the primary row of the state is unbroken because it is. whereas the second, third and fourth rows cyclically shifted by one computer memory unit. 2 bytes and 3 bytes to the left severally

3) MixColumn transformation:

This transformation operates on every four computer memory unit column one by one and is omitted in last spherical. Columns of state area unit thought-about as polynomials over GF (28) that area unit increased by fastened polynomial c(x) modulo (x4+1).

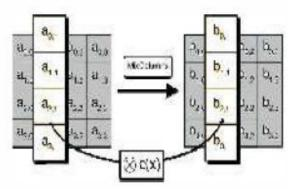


Fig. 4. MixColumn transformation

Fixed polynomial c (x) is given by

 $c(x) = \{03\}x^3 + \{01\}x^2 + \{01\}x + \{02\}$

In matrix form the MixColumns transformation can be expressed as:

ba		02	03	01	01		na
D1		01	02	03	01		σ_{i}
b_1 b_2 b_3	F	01	01	02	01 03	×	42
Ъ.		03	01	01	02		12,

4) AddRoundKey:

The AddRoundKey may be a Xor operation that adds a spherical key to the state in every iteration. wherever the spherical keys square measure generated throughout the key enlargement section. Key consisting of 128 bits that square measure organized in four * four computer memory unit matrix is further to output of combine column transformation. a special spherical secret's further to state at finish of every spherical.




Fig.5. AddRoundKey

B. AES Decryption:

The transformations within the decoding method perform the inverse of the corresponding transformations within the coding method. within the AES decoding rounds, four transformations ar used: InvShiftRows, InvSubBytes, AddRoundKey and InvMixColumns.

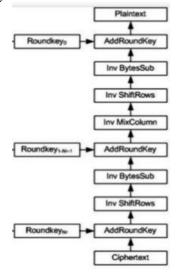


Fig. 6. AES Decryption Structure

1) InvByteSub transformation:

It consists of inverse S-box. The inverse transformation of equation that was created in ByteSub transformation is performed for linear mapping:

				ГО	0	1	0	0	1	0	1	1 [x_0		Γ	1]
		P, ^D		1	0	0	1	0	0	1	0	11	x_1			0
		b'1		0	1	0	0	1	0	0	1	11			- 11	1
		b'z		1200								11	x_2		- 12	
		b'3	=	1	0	1	0	0	1	0	0	11	x_3	1		0
		6'4		0	1	0	1	0	0	1	0	11	x_4	1		0
		b '5		0	0	1	0	1	0	0	1	П	x_5			0
		b'a		1	0	0	1	0	1	0	0		x_6			0
		b'z_		0	1	0	0	1	0	1	0		<i>x</i> ₇		L	0
1	0	1	2	3	4	5	6	7	8	9	a	b	с	d	e	f
)	52	09	6a	d5	30	36	a5	38	bf	40	a3	9e	81	f3	d7	ft
1	7c	e3	39	82	9b	2f	ff	87	34	8e	43	44	c4	de	e9	ck
2	54	7b	94	32	a6	c2	23	3d	ee	4c	95	0b	42	fa	c3	46
3	08	2e	al	66	28	d9	24	b2	76	5b	a2	49	6d	8b	d1	25
1	72	f8	f6	64	86	68	98	16	d4	a4	5c	CC	5d	65	b6	92
5	6c	70	48	50	fd	ed	b9	da	5e	15	46	57	a7	8d	9d	84
5	90	d8	ab	00	8c	bc	d3	0a	f7	e4	58	05	b8	b3	45	0
1	d0	2c	1e	8f	ca	3f	0f	02	c1	af	bd	03	01	13	8a	61
3	3a	91	11	41	4f	67	dc	ea	97	f2	cf	ce	f0	b4	еб	73
)	96	ac	74	22	e7	ad	35	85	e2	f9	37	e8	10	75	df	66
ł	47	f1	1a	71	1d	29	c5	89	6f	b7	62	0e	aa	18	be	11
	fc	56	3e	4b	c6	d2	79	20	9a	db	c0	fe	78	cd	5a	f
-						07	c7	31	b1	12	10	59	27	80	ec	5
2	1f	dd	a8	33	88		-				-					
1	1f 60	51	7f	a9	19	b5	4a	0d	2d	e5	7a	9f	93	c9	9c	_
	1f						-	0d b0 26	2d c8 e1	e5 eb 69	7a bb 14	9f 3c 63	93 83 55	c9 53 21	9c 99 0c	et 61 70

2) InvShiftRows transformation:

In this transformation opposite shifting operation applied thus rows area unit shifted to right instead to left. This takes place at ShiftRowstransformation.

3) InvMixColumn transformation:

In this transformation, every column is multiplied by inverse polynomial of $c(x) \pmod{x^4 + 1}$ which is

d (x)=
$$\{0B\}.x^3 + \{0D\}.x^2 + \{09\}.x + \{0E\}$$

The inverse matrix multiplication of equation which was used in MixColumn transformation:

[<i>S</i> 0']					09]	
<i>S</i> 1'		09	0 <i>E</i>	0 <i>B</i>	0 <i>D</i> 0 <i>B</i>	<u>S</u> 1
S2'	=	0D	09	0 E	0 <i>B</i>	<i>S</i> 2
<u>S</u> 3'		0 <i>B</i>	0 D	09	0E	<i>S</i> 3

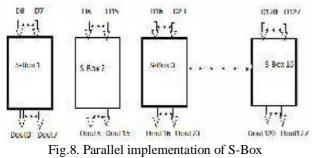
4) AddRoundKey transformation:

This transformation applies keys that were utilized in encoding method in reverse order. The AddRoundKey is that the same for each encoding and decipherment. during this paper, we tend to think about the implementation of 128bit key system solely, as this is the most ordinarily enforced sort of AES.

III. PROPOSED WORK

1) Parallel Implementation Of S-Box:

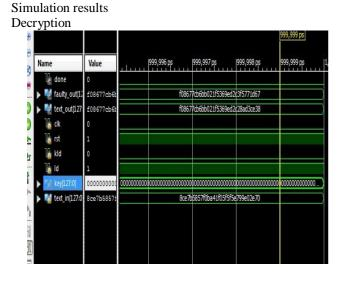
As the space needed and Delay in standard cryptography is additional shown in (Section IV) .We have done the Parallel implementation of S-Box. as a result of SubByte Operation is longer overwhelming method, delay is additionally inflated in standard cryptography. In parallel implementation of S-Box, Multiple Copies of S-Box has been enforced for Sub Byte operation.16 reproduction of eight bit S-boxes ar generated and to each S-Box 8 bit input is given. per se 128 bit input is given to sixteen S-boxes. graphically we will describe the parallel implementation of S-Box as follows. By mistreatment parallel implementation of S-Box, We have reduced space needed and Delay is additionally reduced. Power is additionally calculated for this planned design.



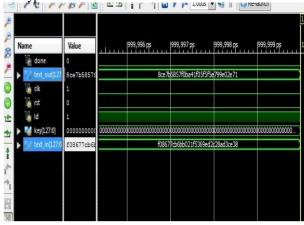
2) Fault Detection Scheme for AES:

In this section, we tend to gift the fault detection theme to shield AES 128-bit implementation against fault attacks. Faulty signal indicates presence and detection of fault in designed system shown in Figure nine.As shown in undulation for fault injection and detection, we tend to have gotten 2 outputs Ciphertext and Ciphertext1.Ciphertext is that the correct output and Ciphertext1 is that the faulty one. Ciphertext1 indicates the introduction of fault within the system. primarily this detection theme is applied to AES coding Structure. we tend to have gotten the faulty output cipher text! by introducing fault_in in plaintext. And once more if we tend to Xored the Ciphertext1 with the fault_in, we tend to get the proper output once more as Ciphertext.

The implementation results ar shown in Section IV and space needed, Frequency, outturn is compared with the previous work done and Results show that the realm, Frequency and outturn are improved. throughout Simulation it's clearly determined that once injection of fault, the faulty Signal remains one for complete length of simulation cycle. By this we are able to conclude that circuit is capable of police work all faults gift.



Encryption



IV. CONCLUSION

In this paper, AES 128-bit coding and secret writing is enforced and therefore the parameters like space, delay, power is calculated then parallel implementation of S-box is completed to scale back space, delay and power is additionally calculated. The implementation results show that by parallel implementation of S-Box, space and delay each the parameters are improved. Then fault injection and fault detection is conducted. The fault detection theme is applied to AES coding Structure. throughoutSimulation it's clearly determined that circuit is capable of police investigation all faults gift and therefore the parameters like space, Frequency, outturn are improved.

REFERENCES

- [1] Paolo MaistriAnd Regis Leveugle "Double- Data-Rate ComputationAs A Countermeasure Against Fault Analysis" IEEE Transactions OnComputers, Vol. 57, No. 11, November 2008.
- [2] HassenMestiri. NouraBenhadjyoussef, Mohsen MachhoutAndRachedTourki "An FPGA Implementation Of The AES with FaultDetection Countermeasure" IEEE Conference 2013.
- [3] MehranMozaffari-Kermani, ArashReyhaniMasoleh "ConcurrentStructure-Independent Fault Detection Schemes For The AdvancedEncryption Standard" IEEE Transactions On Computers, Vol. 59, No. 5,May 2010.
- [4] Mao-Yin Wang, Chih-Pin Su, Chia-Lung Horng, Cheng-Wenwu, AndChih-Tsun Huang "Single- And Multi-Core Configurable AESArchitectures For Flexible Security" IEEE Transactions On Very LargeScale Integration (VLSD Systems. Vol. 18, No. 4. April 2010.
- [5] Kaijie Wu Ramesh Karri,GrigoriKuznetsov, Michael Goessel "LowCost Concurrent Error Detection For The Advanced EncryptionStandard", ITC International Test Conference 2004.
- [6] MehranMozaffari-KermaniArashReyhani-Masoleh "A HighPerformance Fault Diagnosis Approach For the AES Sub bytes UtilizingMixed Bases" 2011 Workshop On Fault Diagnosis And Tolerance InCryptography.

www.ijtre.com