ENDURING APPLICATIONS OF MOBILE BASED COMMUNICATION SYSTEMS

Dr. S.R.Boselin Prabhu¹, M.Pradeep², Dr. E.Gajendran³

^{1,2}Assistant Professor, ^{1,2}Department of Electronics and Communication Engineering, ¹SVS College of Engineering, Coimbatore, India, ²Sasurie Academy of Engineering, Coimbatore, ³Professor, Department of Information Technology, St.Martin"s Engineering College, Hyderabad

Abstract: Wireless communication is the transfer of information or power between two or more points that are not connected by an electrical conductor. The most common wireless technologies use radio. With radio waves distances can be short, such as a few meters for television or as far as thousands or even millions of kilometers for deep-space radio communications. It encompasses various types of fixed, mobile, and portable applications, including two-way radios, cellular telephones, personal digital assistants (PDAs), and wireless networking. Other examples of applications of radio wireless technology include GPS units, garage door openers, wireless computer mice, keyboards and headsets, headphones, radio receivers, satellite television, broadcast television and cordless telephones. Now a days wireless communication is important role in future world. This technology yields better communication in case of its speed and their performance. The chief objective of the paper is to compare the different technologies with VLC in terms of cost factor, bandwidth andperformancefactor.Todayeveryone(Business,institutions ,organizations ,entrepreneurs is thrust for getting right information at the right time and right place .Which requires fast internet connectivity, Technology and large range of channels. Present paper reflects the Future of Communication (LI-FI) which may affect all lives. It a technology that may be as fast as 500MBPS (30GBPS per minute) asubstitute, cost effective and more robust and useful than Wi-Fi. The Visible light communication which may be the future of Internet.

Keywords: Wi-Fi, Li-Fi, VLC, Visible light communication, ICT, MBPS, VLC transmitter, photo detector, amplification and processing, data utilization, server, lamp driver, LED based headlights, LED based backlights, penetrate through wall

I. INTRODUCTION

Somewhat less common methods of achieving wireless communications include the use of other electromagnetic wireless technologies, such as light, magnetic, or electric fields or the use of sound. The term wireless has been used twice in communications history, with slightly different meaning. It was initially used from about 1890 for the first radio transmitting and receiving technology, as in wireless telegraphy, until the new word radio replaced it around 1920. The term was revived in the 1980s and 1990s mainly to distinguish digital devices that communicate without wires, such as the examples listed in the previous paragraph, from those that require wires or cables. This became its primary usage in the 2000s, due to the advent of technologies such as LTE, LTE-Advanced, Wi-Fi and Bluetooth.

Wireless operations permit services, such as long-range communications, that are impossible or impractical to implement with the use of wires. The term is commonly used the telecommunications industry to refer in to telecommunications systems (e.g. radio transmitters and receivers, remote controls, etc.) which use some form of energy (e.g. radio waves, acoustic energy,) to transfer information without the use of wires. Information is transferred in this manner over both short and long distances.Internet services are very highly demanding and necessary accessories in ICT. Wireless communication provides communication up to places where cannot be reached with cables but it has low data transmission rates. Also it has not a wide range transmission network, generally it is pointedto use in HAN and NAN communication with wireless communication.Wireless-fidelity (Wi-Fi) is a technology which allows wireless communication of all devices that connected to it.

Through the agency of Wi-Fi products, which want to connect a network, connect to LANwith Personal Access Points (PAPs). PAPs connect to wired internet network by a router and transmitreceiver data signals to media as RF signals.WiMAX Worldwide Interoperability is for Microwave Access technology and a part of 802.16 standardseries for Wireless Metropolitan Area Network (WMAN) [1]. According to this standard, it defined the wideoperating range of 10-66GHz for communication infrastructure[2].Cellular communication uses 2G standards that defined for 1.9 GHz band and have GSM, IS-36 and IS-95licenses. The 3G and 4G cellular technology operates on 824-894 MHz/1900 MHz spectrum range [3]. Itused in the most recent technology whereas LTE and LTE-A standards [4]. It has features that detachfrom other wireless communications technologies make it more applicable for smart grid.Bluetooth technology operates in the 2.4 GHz ISM frequency band and it is able to transmit voice and data.Bluetooth-enabled devices capable of transferring data at up to 24 mbps are the effective distance is about 10 to 100 meters.ZigBee takes its name from the zigzag area of the complex structure and based on the IEEE 802.15.4standard. The purpose of that standard helps to creation of personal wireless networks which has low infrastructure cost, slow transfer rate and low power consumption [5].As per the Cisco Survey of the usability of the existing range, we are presently using about 80% of the existing capabilities of the data utilization. Presently we are utilizing the Wi-Fi services

within the campus and around the 10-100 meter distances to connect our P.C., Laptops, palmtops and P.C. notes etc.

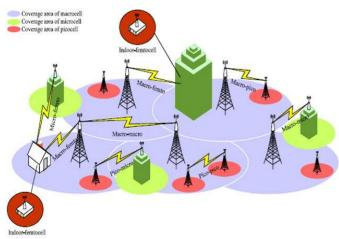


Fig 1: An illustrated architecture of wireless communication

This paper deals with the visible light communication which may give a wide and fast data rate like something 500MBPS. Study made comparison between Wi-Fi and Li-Fi. and other main parameters of the communication process. In present paper the visual light communication communicates to connect the different devices and media and also shows the probable path of the communication and of course transmitting the data and audio-video signals.

II. 2.LITERATURE REVIEW

Wireless communication provides communication up to places where cannot be reached with cables butit has low data transmission rates. Also it has not a wide range transmission network, generally it is pointed to use in HAN and NAN communication with wireless communication. Wireless communication givescommunication up to places where cannot be reached with cables but it has low data transmission rates. Also it has not wide range transmission network, generally it is pointed to use in HAN and NANcommunication with wireless communication. It has better connectivity and improves the performance as well as data rates with minimum time consumption. Also it does not need wire or cable for better communication with low cost system. The overall structure of wireless communication system is shown in figure 1. In this system consists of sensor node, sink and control centre [14 - 17]. Wireless networking technologies (Wi-Fi) allows computers and other devices to communicating over a wireless signal [6]. A typical Wi-Fi network includes three parts: a wired connection to a broadband provider, an access point, and a computer connected by wired and wireless connections [7]. It offers dissimilar broadband speeds and operates in Industrial, Scientific, and Medical band (ISM band) [8]. The communication between nodes or computers is done via Access Points (APs). The access point also plays a role as a wireless Ethernet adapter. Wi-Fi has gained popularity because of installation ease and the increased number of Wi-Fi radio equipped laptops [18 – 23].

Currently, many businesses like airports, cafés, restaurants, and shopping areas offering wireless internet-services to customers. Demand for wireless technologies has gained more significance in business and everyday-life, as population is getting denser by closely spaced buildings. Wi-Fi networks have easy deployment in markets, offices, airports, and other locations providing advantages like flexibility, mobility, ease of use, and low cost. Wi-Max 802.16 (Wireless Metro Area Network) technology can serve the customer from a distance of 50 Km from base station whereas Wi-Fi 802.11a/b/g (Wireless LAN) has an Access Point range of about 100 meters. WiMax is more suitable to serve the outdoor area whereas Wi-Fi is more suitable for indoor location. Wi-Max is designed to deliver a metroarea broadband wireless access (BWA), but Wi-Fi is a local network technology designed to add mobility to private LANs.Figure 2 shows coverage of Wi-Fi and Wi-Max. According to the figure, the Wi-Max provides maximum coverage compare with Bluetooth providing minimum coverage and range. Wi-Max is Worldwide Interoperability for Microwave Access technology and a part of 802.16 standard series for Wireless Metropolitan Area Network (WMAN) [1]. The coverage description of Wi-Max and Wi-Fi is shown in figure 2. According to this standard, it defined the wide operating range of 10-66GHz for communication infrastructure [2].

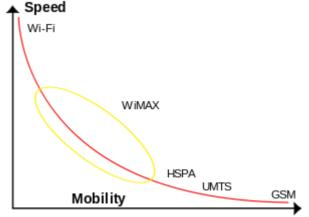


Fig 2: Speed vs. mobility of wireless systems: Wi-Fi, High Speed Packet Access (HSPA), Universal Mobile

Telecommunications System (UMTS), GSM Cellular communication uses 2G standards that defined for 1.9 GHz band and have GSM, IS-36 and IS-95licenses. The 3G and 4G cellular technology operates on 824–894 MHz/1900 MHz spectrum range [3]. Itused in the latest technology whereas LTE and LTE-A standards [4]. It has features that different from otherwireless communications technologies make it more applicable for smart grid. For example it has highvolume capacity that can move huge amount of data on the smart grid applications. And the power grids arealready being used it, therefore initial investment cost does not exist, so the data can be transmitted withexisting infrastructure. In addition to the cellular communication system has developed infrastructuresecurity [9], [10]. Bluetooth technology operates in the 2.4 GHz ISM frequency band and it is capable to transmit voice and data.Bluetoothenabled devices capable of transferring data at up to 24 mbps are the effective distance is about10 to 100 meters. Bluetooth installed on small, high-performance incorporated radio transceiver units. Each ofthese units, with addresses that are derived from the IEEE 802.11 standards and it is capable of high datatransmission with low power consumption. [11] This technology is suitable for the use of the Smart GridLAN networks. It has the following disadvantages over compared to the other technology is to transfer the data bytes between the system is slowly with a distance of minimum meters.

ZigBee takes its name from the zigzag area of the difficult structure and based on the IEEE 802.15.4standard. The purpose of that standard helps to creation of personal wireless networks which has lowinfrastructure cost, slow transfer rate and low power consumption [5]. Although ZigBee has advantageslike long battery life, requested network building, it has the disadvantage of not capable to provide data flow inthe larger sizes as Bluetooth and Wi-Fi.

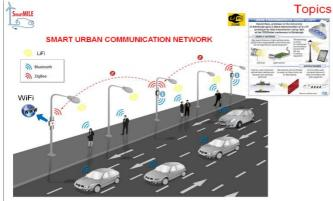


Figure 3: Li-Fi communication

Li-Fi technology has higher potential, it is very much possible to transmit the data via light by changing the flicker rate that provide dissimilar strings of 1 and 0, and its intensity is modulated so quickly that the human eyes cannot notice. There are around 19 billion light emits worldwide. Which in turns may be replaced by LED, i.e. potential source of transmitting data? "At the heart of this technology is a new generation of high brightness (LED) light emitting diodes," says Herald Hass, from the University of Edinburg, U.K. Very simply, if the LED is on, you transmit a digital 1 if it's off, you transmit a 0, "They can be switched on and off very quickly, which gives nice opportunities for connectivity and transfer the data very quickly, efficiently and accurate without any external hindrances.

Li-Fi is a fast and economical optical version of Wi-Fi, which is based on Visible Light Communication. VLC is a data communication medium using visible light between 400THz (780nm) to 800THz (375nm) as optical carrier for data transmission and illumination. Data can be encoded in the light to generate a new data stream by changing the flickering rate, to be clearer, by modulating the LED light with the data signal, the LED illumination can be used as a communication source. The working principle of light fidelity technology is shown in figure 3. Visible light communication is a medium of data Communication using visible light band of 400 THz-800THz (780nm -375nm) as a carrier for data transmission and illumination [21-24].

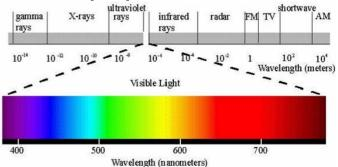
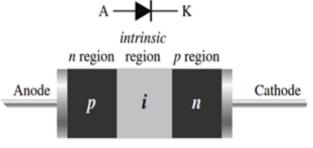
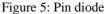


Figure 4: frequency spectrum

There are variety of devices used for transmission in visible light communication is LED and fluorescent lamp.





Utilization of spectrum for radio and light wave: 1) The systems such as wireless remote controlinfrared wireless LAN and infrared inter-building communication etc. uses Infrared light for communication. 2) Visible light LEDs communication is very welluseful in offices which makes ideal for ubiquitousdata transmission. 3) The applications such as indoor navigation, augmented reality, accurate control of robots or vehicles and accurate position measurement arenot possible radio wave technology which is possible with the help of VLC [12]. Image sensor (receiver) used to detect incomingdata and direction of incoming vector fromtransmitter to receiver. The frequency range for the different technology is shown in figure 4.

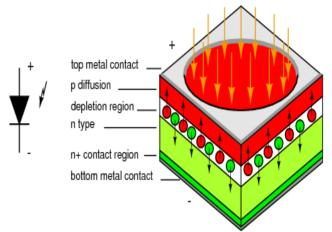


Figure 6: Avalanche photo diode



Figure 7: Image sensor

Light intensity of LED is modulated bycontrolling the current. Fluorescent lamp transmitsignal at 10bit/s and LEDs are up to 500 MBPS.Devices such as pin photodiode (high speed receptionup to 1Gbps),avalanche photo diode and image sensor are used for reception purpose[12].The various devices used in VLC is shown in figure 5, figure 6, figure7. *Advantages:*

1) 1000 times more range than radio waves. 2) Light box is present. It contains 1000s of LED make it possible to transfer 1000s of data stream parallel at a very high speed. 3) LED lights consume less energy, so it is highly efficient. 4) It is available at all places where light is present. 5) Light waves do not penetrate through walls & hence cannot be intercept& misused by anyone having any bad intension. *Limitation:*

The biggest disadvantage is that it needs straight line of sight to transmit data so one wouldn't be able to have a single router in his/her house and the data goes through walls etc.

III. CONCLUSION

The possibilities are numerous and can be explorefurther that development of micron sized LEDprovides flickering of about 1000 times faster thanlarger LED. They offer very fast data transfers andtake up less space so we can save time and space. Also, 1000 micron sized LED required area of 1sq.mm large single LED. A 1 sq.mm sized array ofmicron sized LED's could communicate 1000×1000(i.e. a million) times as much information as a single1mm LED. If this technology can be place into practicaluse, every bulb can be used something like a Wi-Fihotspot to transmit wireless data and we will progresstoward the cleaner, greener, safer and brighter future.

REFERENCES

- [1]. IEEE Standard 802.20. (2008). IEEE Standard for Local and Area Networks.
- [2]. International Telecommunications Union publications. from <u>http://www.itu.intFLAVIUS</u>.
- [3]. International Telecommunications Union publications. from <u>http://www.itu.int</u>.
- [4]. Ma, R., Chen, H., Huang, R., & Meng, W. (2013).Smart grid communication: Its challenges and opportunities. *IEEE Transactions on Smart Grid*, 4(1), 36-46.
- [5]. Hamid Ali Abed Al-Asadi, "Temperature

dependence of the lasing characteristics of vertical cavity surface emitting lasers," Engineering Journal of Technology University, Vol. 145, 1994.

- [6]. Boselin Prabhu S.R. and Sophia S., "Environmental monitoring and greenhouse control by distributed sensor Network", International Journal of Advanced Networking and Applications, 5(5), 2014.
- [7]. Boselin Prabhu S.R. and Sophia S., "Greenhouse control using wireless sensor network", Scholars Journal of Engineering and Technology, 2(4), 2014.
- [8]. Hamid Ali Abed Al-Asadi, "Temperature dependence of the noise characteristics of Multiisection semiconductor lasers," Science Journal, vol. 7, No. 3, 2001.
- [9]. Hamid Ali Abed Al-Asadi, "Linewidth characteristics of vertical cavity surface emitting lasers due to external optical feedback," Science Journal, vol. 8, 2001.
- [10]. Boselin Prabhu S.R. and Sophia S., 'Modern cluster integration of advanced weapon system and wireless sensor based combat system', Scholars Journal of Engineering and Technology, 2(6A), 2014.
- [11]. Boselin Prabhu S.R. and Sophia S., 'A review of efficient information delivery and clustering for drip irrigation management using WSN', International Journal of Computer Science and Business Informatics, 14(3), 2014.
- [12]. Hamid Ali Abed Al-Asadi, "Linewidth characteristics of vertical cavity surface emitting lasers due to external optical feedback," Science Journal, vol. 8, 2002.
- [13]. Hamid Ali Abed Al-Asadi, "Theoretical investigation of spectral linewidth properties of double fused 1.3 um MQW-VCA in reflection and transition modes," Tikrit Journal for Pure Science, vol. 8, No. 2, 2002.
- [14]. Boselin Prabhu S.R. and Sophia S., 'Mobility assisted dynamic routing for mobile wireless sensor networks', International Journal of Advanced Information Technology, 3(3), 2013.
- [15]. Boselin Prabhu S.R. and Sophia S., 'A review of energy efficient clustering algorithm for connecting wireless sensor network fields', International Journal of Engineering Research and Technology, 2(4), 2013.
- [16]. Hamid Ali Abed Al-Asadi, "Vertical cavity amplifiers and its cavity length dependence the saturation power and quantum efficiency," Tikrit Journal of Pure Science, vol. 9, No. 2, 2003.
- [17]. Hamid Ali Abed Al-Asadi, "Effects of pump recycling technique on stimulated Brillouin scattering threshold: A theoretical model," Optics. Express, Vol. 18, No. 21, pp. 22339-22347 Impact factor: 3.88, 2010.
- [18]. Boselin Prabhu S.R. and Sophia S., 'Variable power energy efficient clustering for wireless sensor networks', Australian Journal of Basic and Applied Sciences, 7(7), 2013.

- [19]. Boselin Prabhu S.R. and Sophia S., 'Capacity based clustering model for dense wireless sensor networks', International Journal of Computer Science and Business Informatics, 5(1), 2013.
- [20]. Hamid Ali Abed Al-Asadi, "Brillouin Linewidth Characterization in Single Mode Large Effective Area Fiber through the Co-Pumped Technique," International Journal of Electronics, Computer and Communications Technologies (IJECCT), Vol. 1(1), pp. 16-20, 2010.
- [21]. Boselin Prabhu S.R. and Sophia S., 'An integrated distributed clustering algorithm for dense WSNs', International Journal of Computer Science and Business Informatics, 8(1), 2013.
- [22]. Boselin Prabhu S.R. and Sophia S., 'A research on decentralized clustering algorithms for dense wireless sensor networks', International Journal of Computer Applications, 57(20), 2012.
- [23]. Hamid Ali Abed Al-Asadi, "Analytical study of nonlinear phase shift through stimulated Brillouin scattering in single mode fibre with pump power recycling technique,", Volume 13 Number 10, Journal of Optics. Impact factor: 1.99, 2011.
- [24]. Boselin Prabhu S.R. and Sophia S., 'Hierarchical distributed clustering algorithm for energy efficient wireless sensor networks', International Journal of Research in Information Technology, 1(12), 2013.