# **UPS SYSTEMS: A COMPLETE REVIEW**

Nisha Agrawal<sup>1</sup>, Anupama<sup>2</sup>, Rachit Saxena<sup>3</sup>

<sup>1</sup>M.Tech Scholar, <sup>2</sup>Head of Department, <sup>1,2</sup>Department of Electrical Engineering Rajasthan College of Engineering For Women Bhankrota, Jaipur-302026.

Abstract: An uninterruptible power supply or uninterruptible power source (UPS) is an electrical mechanical assembly that gives crisis power to a heap when the input power source or mains power fizzles. This paper reviews the concept of the UPS systems, types and also focuses on the comparison on On-Line and Off-line UPS systems

Keywords: UPS System, Online UPS, Offline UPS.

### I. INTRODUCTION

IT is the backbone of for all intents and purposes any business in the present exceedingly associated, information driven condition. Regardless of whether you have a couple of server racks, a back-office arrange storage room or a little server farm, you're under consistent strain to keep your system ready for action. What's more, you're no uncertainty very much aware exactly how indispensable the privilege UPS system is to ensuring your hardware against harm, personal time and information misfortune. UPS systems convey changing dimensions of assurance, extending from essential battery backup and flood security to on-line task and zero exchange time to battery.[1]

UPS or Uninterruptible power supply/source is an electrical contraption that gives crisis power to a heap when the input power source, ordinarily the utility mains, fizzles. An UPS varies from a helper or crisis power system or backup generator in that it will give quick or close momentary security from input power interruptions by methods for at least one joined batteries and related electronic hardware for low power clients, or potentially by methods for Diesel generator and flywheels for high power clients [1]

An UPS varies from an assistant or crisis power system or backup generator in that it will give immediate or close momentary assurance from input power interruptions by methods for at least one appended batteries and related electronic hardware for low power clients, or potentially by methods for Diesel generator and flywheels for high power clients. The on-battery runtime of most uninterruptible power sources is generally short—5–15 minutes being normal for littler units—yet adequate to enable time to bring an assistant power source on line, or to appropriately closed down the ensured gear. [2]

### II. UPS SYSTEM TYPES

An assortment of configuration approaches are utilized to actualize UPS systems, each with particular execution qualities. The most common plan approaches are as per the following:

- Standby
- Line Interactive
- Standby on-line hybrid
- Standby-Ferro
- Double Conversion On-Line
- Delta Conversion On-Line

# The Standby UPS

The Standby UPS is the most common sort utilized for Personal Computers. In the square outline showed in Figure 1, the exchange change is set to pick the separated AC input as the essential power source (strong line way), and changes to the battery/inverter as the backup source should the essential source come up short. At the point when that occurs, the exchange change must work to switch the heap over to the battery/inverter backup power source (dashed way). The inverter only begins when the power flops, henceforth the name "Standby."[2]

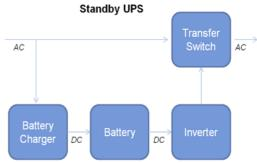


Figure 1 -- Standby UPS:

The Line Interactive UPS

The Line Interactive UPS, delineated in Figure 2, is the most common structure utilized for independent company, Web, and departmental servers. In this plan, the battery-to-AC power converter (inverter) is constantly connected to the output of the UPS. Working the inverter in turn around amid times when the input AC power is typical gives battery charging.[3] At the point when the input power falls flat, the exchange switch opens and the power streams from the battery to the UPS output. With the inverter dependably on and connected to the output, this plan gives additional sifting and yields decreased exchanging drifters when contrasted and the Standby UPS topology. In addition, the Line Interactive structure for the most part fuses a tap-evolving transformer. [3] This includes voltage regulation by changing transformer taps as the input voltage shifts. Voltage regulation is a vital element when low voltage conditions exist, generally the UPS would exchange to battery and after that in the long run down the heap. This progressively visit untimely utilization can cause disappointment. In any case, the inverter can likewise be structured to such an extent that its disappointment will at present grant power stream from the AC input to the output, which wipes out the capability of single point disappointment and viably accommodates two free power ways. This topology is innately effective which prompts high dependability while in the meantime giving unrivaled power protection.

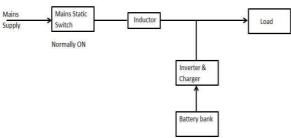


Figure 2 -- Line Interactive:

# Standby On-Line Hybrid

The Standby On-Line Hybrid is the topology utilized for a significant number of the UPS under 10kVA which are named "online." The standby DC to DC converter from the battery is exchanged on when an AC power disappointment is distinguished, much the same as in a standby UPS.[4]

The battery charger is likewise little, as in the standby UPS. Because of capacitors in the DC combiner, the UPS will display no exchange time amid an AC power disappointment. This plan is now and then fitted with an additional exchange switch for detour amid a malfunction or over-burden. Figure 3 shows this topology.[4]

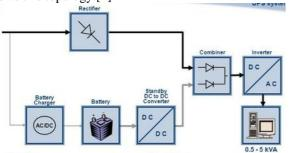


Figure 3 -- Standby On-Line Hybrid

# The Standby-Ferro UPS

The Standby-Ferro UPS was once the overwhelming type of UPS in the 3-15kVA territory. This plan relies upon an extraordinary soaking transformer that has three windings (power connections). The essential power way is from AC input, through an exchange switch, through the transformer, and to the output. On account of a power disappointment, the exchange switch is opened, and the inverter gets the output load.[5]

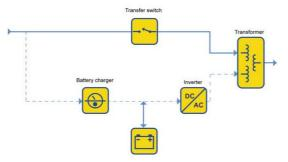


Figure 4 -- Standby-Ferro

In the Standby-Ferro structure, the inverter is in the reserve mode, and is empowered when the input power misses the mark and the trade switch is opened. The transformer has a remarkable "Ferro-full" limit, which gives obliged voltage guideline and output waveform "shaping". The segregation from AC power vagrants given by the Ferro transformer is as extraordinary or better than any channel open. Be that as it may, the Ferro transformer itself makes outrageous output voltage contortion and vagrants, which can be more unfortunate than a poor AC association. Regardless of the way that it is a reserve UPS by structure, the Standby-Ferro makes a great deal of warmth in light of the way that the Ferro-resounding transformer is distinctively inefficient. These transformers are similarly immense concerning standard seclusion transformers; so reserve Ferro UPS are normally colossal and generous. Backup Ferro UPS systems are frequently addressed as On-Line units, regardless of the way that they have a trade switch, the inverter works in the reserve mode, and they demonstrate a trade trademark in the midst of an AC power dissatisfaction. Figure 4 depicts this Standby-Ferro topology.[5]

The essential motivation behind why Standby-Ferro UPS systems are never again regularly used is that they can be commonly uncertain while working a front line PC power supply load. Each enormous server and switches use "Power Factor Corrected" power supplies which present a negative input resistance over some repeat expand; when joined with the decently high and resounding impedance of the Ferro transformer, this can offer climb to unconstrained and hurting oscillations.[5]

# The Double Conversion On-Line UPS

This is the most common sort of UPS above 10kVA. The square chart of the Double Conversion On-Line UPS, delineated in Figure 5, is equivalent to the Standby, then again, actually the essential power way is the inverter rather than the AC main.[6]

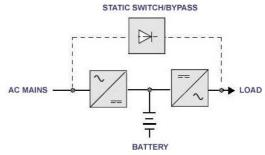


Figure 5 -- Double Conversion On-Line

In the Double Conversion On-Line structure, disappointment of the input AC does not cause activation of the exchange switch, in light of the fact that the input AC isn't the essential source, yet is somewhat the backup source. Consequently, amid an input AC power disappointment, on-line operation results in no exchange time. The on-line method of operation displays an exchange time when the power from the essential battery charger/battery/inverter power way falls flat. This can happen when any of the squares in this power way fall flat. The inverter power can likewise drop out quickly, causing an exchange, if the inverter is exposed to abrupt burden changes or inward control problems.[6]

Double Conversion On-Line UPS systems do show an exchange time, yet under unexpected conditions in comparison to a standby or line interactive UPS. While a Standby and Line Interactive UPS will show an exchange time when a power outage happens, a double conversion online UPS will display an exchange time when there is a substantial burden step or inrush current. This exchange time is the consequence of exchanging the heap from the UPS inverter to the detour line. By and large, this detour line is worked with double Silicon Controlled Rectifiers (SCRs). These strong state switches are extremely quick, so like the Standby and Line Interactive UPS, the exchange time is exceptionally concise, normally 4-6 milliseconds. Both the battery charger and the inverter convert the whole burden power stream in this structure, which causes diminished effectiveness and expanded warmth generation.

# The Delta Conversion On-Line UPS

This UPS configuration, outlined in Figure 6, is another innovation acquainted with kill the disadvantages of the Double Conversion On-Line structure and is accessible in the scope of 5kVA to 1 MW. Like the Double Conversion

On-Line structure, the Delta Conversion On-Line UPS dependably has the inverter supplying the heap voltage. In any case, the additional Delta Converter likewise contributes power to the inverter output. Under conditions of AC disappointment or unsettling influences, this structure displays conduct indistinguishable to the Double Conversion On-Line.[7]

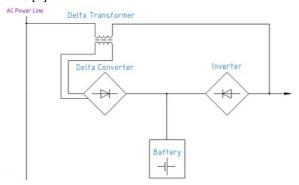


Figure 6 -- Delta Conversion On-Line

A uninterruptible power supply or uninterruptible power source (UPS) is an electrical contraption that gives crisis power to a heap when the input power source or mains power comes up short. A clear technique to understand the imperativeness profitability of the delta transformation topology is to consider the essentialness required to pass on a group from the fourth floor to the fifth floor of a structure .Delta Conversion development saves imperativeness by means of passing on the pack just the qualification (delta) between the start and fruition centers.

The Double Conversion On-Line UPS changes over the power to the battery and back again while the Delta Converter moves segments of the power from input to the output.

In the Delta Conversion On-Line structure, the Delta Converter acts with twofold purposes. The first is to control the input power traits. This dynamic front end draws in

power a sinusoidal way, constraining sounds reflected onto the utility. This ensures perfect conditions for utility lines and generator systems and diminishes warming and system wear in the power circulation system. The second capacity of the Delta Converter is to charge the battery of the UPS by representation power and changing over it to the best possible DC charging voltage.

The Delta Conversion On-Line UPS gives a comparative output traits as the Double Conversion On-Line plan. In any case, the input characteristics are unbelievably remarkable. With full Power Factor Correction, the delta change on-line arrangement gives both input power control and output power control. The most basic favorable position is a basic decrease in essentialness adversities. The input power control in like manner makes the UPS flawless with all generator sets and diminishes the prerequisite for wiring and generator oversizing. Delta Conversion On-Line advancement is the main focus UPS development today verified by licenses and is along these lines not obligated to be open from a wide extent of UPS suppliers.[7]

# III. ONLINE V/S OFFLINE UPS

Advantages of Online UPS:

- It gives isolation between fundamental supply and burden.
- Since inverter is dependably ON, the nature of burden voltage is free from distortion
- All the unsettling influences of supply, for example, power outage, brownouts, spikes and so forth are missing in the output.
- Voltage regulation is better
- Transfer time is for all intents and purposes zero since inverter is dependably ON..

# Disadvantages of Online UPS:

- Overall productivity of UPS is diminished since inverter is dependably ON.
- The wattage of the rectifier is expanded since it needs to supply power to inverter just as charge battery
- Online UPS is costlier than other Uninterruptible Power Supply Systems..

### Applications of Online UPS:

- Induction engine drives and comparative other engine control applications.
- Intensive consideration units, therapeutic types of gear..

### Advantages of Offline UPS:

- Offline UPS has high efficiencies, since charger isn't continuously on.
- The power taking care of limit of charger is diminished.
- Offline UPS are not in all respects exorbitant.
- Internal control is less difficult in offline Uninterruptible Power Supply..

### Disadvantage of Offline UPS:

• Since offline UPS gives mains supply when it is available, the output contains voltage spikes, brownouts, power outages.

- There is limited exchange time from mains to inverter when mains supply falls flat.
- Output of offline Uninterruptible Power Supply isn't consummately dependable..

Applications of Offline UPS:

- Computers, printers, scanners and so on use offline UPS.
- Emergency power supplies, EPABX.

### IV. CONCLUSION

The importance of UPS system is known to all. This paper reviews the various types of the UPS Systems which are available, and how the organization of these UPS Systems as well as also focus on the applications.

# REFERENCES

- [1] Aamir, Muhammad & Kalwar, Kafeel & Mekhilef, Saad.," Review: Uninterruptible Power Supply (UPS) system", Renewable and Sustainable Energy Reviews. 2016
- [2] Xu, Dehong & Li, Haijin & Zhu, Ye & Shi, Keyan & Hu, Changsheng," High-surety Microgrid: Super Uninterruptable Power Supply with Multiple Renewable Energy Sources", Electric Power Components and Systems, 2015
- [3] Oliveira da Silva, Sergio. ," Analysis of a Single-Phase Line-Interactive UPS System",ResearchGate,2012
- [4] Tao, Haimin & Duarte, Jorge & Hendrix, Marcel.," Line-Interactive UPS Using a Fuel Cell as the Primary Source", Industrial Electronics, IEEE Transactions, 2008
- [5] Víctor Manuel Miñambres-Marcos \* ID , Miguel Ángel Guerrero-Martínez, Fermín Barrero-González and María Isabel Milanés-Montero "A Grid Connected Photovoltaic Inverter with Battery-Supercapacitor Hybrid Energy Storage", Sensors 2017
- [6] Srivastava, A.; Kumar, A.; Schulz, N. Impact of Distributed Generations with Energy Storage Devices on the Electric Grid. IEEE Syst. J. 2012, 6, 110–117.
- [7] Meshram, S.; Agnihotri, G.; Gupta, S. Performance Analysis of Grid Integrated Hydro and Solar Based Hybrid Systems. Adv. Power Electron. 2013