VLSI ARCHITECTURE FOR EXPLOITING CARRY-SAVE ARITHMETIC USING VERILOG HDL

Penumala Swathi¹, Venkata Rao Param² ¹PG Scholar, ²Asst.Prof Dept of ECE, St.Mary's Womens Engineering College, Budampadu, Guntur, AP.

Abstract: The selective use of carry-save arithmetic, where appropriate, can accelerate a variety of arithmeticdominated circuits. Carry-save arithmetic occurs naturally in a variety of DSP applications, and further opportunities to exploit it can be exposed through systematic data flow transformations that can be applied by a hardware compiler. Field-programmable gate arrays (FPGAs), however, are not particularly well suited to carry-save arithmetic. To address this concern, we introduce the" field programmable counter array" (FPCA), an accelerator for carry-save arithmetic intended for integration into an FPGA as an alternative to DSP blocks. In addition to multiplication and multiply accumulation, the FPCA can accelerate more general carry-save operations, such as multi-input addition (e.g., add integers) and multipliers that have been fused with other adders. Our experiments show that the FPCA accelerates a wider variety of applications than DSP blocks and improves performance, area utilization, and energy consumption compared with soft FPGA logic.

Index Terms: Carry-save arithmetic, field-programmable gate array (FPGA),

I. INTRODUCTION

Modern embedded systems target high-end application requiring efficient implementations domains of computationally intensive digital signal processing (DSP) functions. The incorporation of heterogeneity through specialized hardware accelerators improves performance and reduces energy consumption [1]. Although applicationspecific integrated circuits (ASICs) form the ideal acceleration solution in terms of performance and power, their inflexibility leads to increased silicon complexity, as multiple instantiated ASICs are needed to accelerate various kernels. Many researchers have proposed the use of domainspecific coarse-grained reconfigurable accelerators in order to increase ASICs' flexibility without significantly compromising their performance. High-performance flexible data paths have been proposed to efficiently map primitive or chained operations found in the initial data-flow graph (DFG) of a kernel. The templates of complex chained operations are either extracted directly from the kernel's DFG or specified in a predefined behavioral template library. Design decisions on the accelerator's datapathhighly impact its efficiency. Existing works on coarse-grained reconfigurable data paths mainly exploit architecture-level optimizations, e.g., increased instruction-level parallelism (ILP) . The domainspecific architecture generation algorithms of [5] and [9] vary the type and number of computation units achieving a

customized design structure. The flexible architectures were proposed exploiting ILP and operation chaining. Recently aggressive operation chaining is adopted to enable the computation of entire sub expressions using multiple ALUs with heterogeneous arithmetic features. The aforementioned reconfigurable architectures exclude arithmetic optimizations during the architectural synthesis and consider them only at the internal circuit structure of primitive components, e.g., adders, during the logic synthesis . However, research activities have shown that the arithmetic optimizations at higher abstraction levels than the structural circuit one significantly impact on the data path performance. In [10], timing-driven optimizations based on carry-save (CS) arithmetic were performed at the post-Register Transfer Level (RTL) design stage. In [11], common sub expression elimination in CS computations is used to optimize linear DSP circuits. Vermaet al. [12] developed transformation techniques on the application's DFG to maximize the use of CS arithmetic prior the actual datapath synthesis. The aforementioned CS optimization approaches target inflexible datapath, i.e., ASIC, implementations. Recently, a flexible architecture combining the ILP and pipelining techniques with the CS-aware operation chaining has been proposed. However, all the aforementioned solutions feature an inherent limitation, i.e., CS optimization is bounded to merging only additions/subtractions. A CS to binary conversion is inserted before each operation that differs from addition/subtraction,e.g.,multiplication, thus, allocating multiple CS to binary conversions that heavily degrades performance due to time-consuming carry propagations. In this brief, we propose a high-performance architectural

In this brief, we propose a high-performance architectural scheme for the synthesis of flexible hardware DSP accelerators by combining optimization techniques from both the architecture and arithmetic levels of abstraction. We introduce a flexible datapath architecture that exploits CS optimized templates of chained operations. The proposed architecture comprises flexible computational units (FCUs), which enable the execution of a large set of operation templates found in DSP kernels. The proposed accelerator architecture delivers average gains in area-delay product and in energy consumption compared to state-of-art flexible datapaths, sustaining efficiency toward scaled technologies.

II. CARRY-SAVE ARITHMETIC: MOTIVATIONAL OBSERVATIONS AND LIMITATIONS

CS representation has been widely used to design fast arithmetic circuits due to its inherent advantage of eliminating the large carry-propagation chains. CS arithmetic optimizations rearrange the application's DFG and reveal

multiple input additive operations (i.e., chained additions in the initial DFG), which can be mapped onto CS compressors. The goal is to maximize the range that a CS computation is performed within the DFG. However, whenever a multiplication node is interleaved in the DFG, either a CS to binary conversion is invoked or the DFG is transformed using the distributive property . Thus, the aforementioned CS optimization approaches have limited impact on DFGs dominated by multiplications, e.g., filtering DSP applications. In this brief, we tackle the aforementioned limitation by exploiting the CS to modified Booth (MB) recoding each time a multiplication needs to be performed within a CSoptimized datapath. Thus, the computations throughout the multiplications are processed using CS arithmetic and the operations in the targeted datapath are carried out without using any intermediate carry-propagate adder for CS to binary conversion, thus improving performance.

III. PROPOSED FLEXIBLE ACCELERATOR

The proposed flexible accelerator architecture is shown in Fig. 1. Each FCU operates directly on CS operands and produces data in the same form1 for direct reuse of intermediate results. Each FCU operates on 16-bit operands. Such a bit-length is adequate for the most DSP data paths, but the architectural concept of the FCU can be straightforwardly adapted for smaller or larger bit-lengths. The number of FCUs is determined at design time based on the ILP and area constraints imposed by the designer. The CStoBinmodule is a ripple-carry adder and converts the CS form to the two's complement one. The register bank consists of scratch registers and is used for storing intermediate results and sharing operands among the FCUs. Different DSP kernels (i.e., different register allocation and data communication patterns per kernel) can be mapped onto the proposed architecture using post-RTL datapath interconnection sharing techniques. The control unit drives the overall architecture (i.e., communication between the data port and the register bank, configuration words of the FCUs and selection signals for the multiplexers) in each clock cycle.

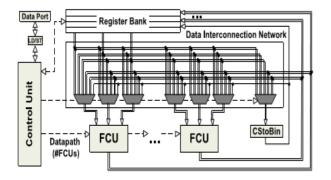


Fig. 1. Abstract form of the flexible datapath.

A. Structure of the Proposed Flexible Computational Unit The structure of the FCU (Fig. 2) has been designed to enable high-performance flexible operation chaining based on a library of operation templates. Each FCU can be configured to any of the T1–T5 operation templates shown in Fig. 3. The proposed FCU enables intratemplate operation chaining by fusing the additions performed before/after the multiplication & performs any partial operation template of the following complex operations:

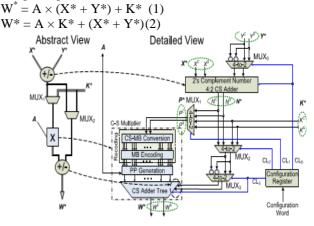


Fig. 2. FCU.

The following relation holds for all CS data: $X^* = \{X^C, X^S\}$ $=X^{C} + X^{S}$. The operand A is a two's complement number. The alternative execution paths in each FCU are specified after properly setting the control signals of the multiplexers MUX1 and MUX2 (Fig. 2). The multiplexer MUX0 outputs Y^* when CL0 = 0 (i.e., $X^* + Y^*$ is carried out) or Y^* when $X^* - Y^*$ is required and CL0 = 1. The two's complement 4:2 CS adder produces the $N^* = X^* + Y^*$ when the input carry equals 0 or the $N^* = X^* - Y^*$ when the input carry equals 1. The MUX1 determines if $N^*(1)$ or $K^*(2)$ is multiplied with A. The MUX2 specifies if $K^*(1)$ or $N^*(2)$ is added with the multiplication product. The multiplexer MUX3 accepts the output of MUX2 and its 1's complement and outputs the former one when an addition with the multiplication product is required (i.e., CL3 = 0) or the later one when a subtraction is carried out (i.e., CL3 = 1). The 1-bit ace for the subtraction is added in the CS adder tree. The multiplier comprises a CSto-MB module, which adopts a recently proposed technique to recode the 17-bit P*in its respective MB digits with minimal carry propagation. The multiplier's product consists of 17 bits. The multiplier includes a compensation method for reducing the error imposed at the product's accuracy by the truncation technique. However, since all the FCU inputs consist of 16 bits and provided that there are no overflows, the 16 most significant bits of the 17-bit W*(i.e., the output of the Carry-Save Adder (CSA) tree, and thus, of the FCU) are inserted in the appropriate FCU when requested.

B. DFG Mapping Onto the Proposed FCU-Based Architecture

In order to efficiently map DSP kernels onto the proposed FCU-based accelerator, the semiautomatic synthesis methodology has been adapted. At first, a CS-aware transformation is performed onto the original DFG, merging nodes of multiple chained additions/subtractions to 4:2 compressors. A pattern generation on the transformed DFG clusters the CS nodes with the multiplication operations to form FCU template operations (Fig. 3). The designer selects the FCU operations covering the DFG for minimized

latency.Given that the number of FCUs is fixed, a resourceconstrained scheduling is considered with the available FCUs and CStoBinmodules determining the resource constraint set. The clustered DFG is scheduled, so that each FCU operation is assigned to a specific control step. A list-based scheduler has been adopted considering the mobility2 of FCU operations. The FCU operations are scheduled according to descending mobility. The scheduled FCU operations are bound onto FCU instances and proper configuration bits are generated. After completing register allocation, a FSM is generated in order to implement the control unit of the overall architecture.

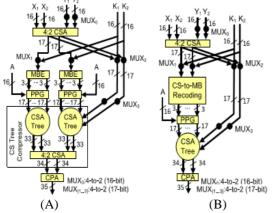


Fig.4. Typical chaining of addition-multiplication-addition operations reflecting T1 template of Fig. 3. Its design is based on (A) CS optimizations with multiplication distribution (B)incorporating the CS-to-MB recoding concept.

IV. SIMULATION RESULTS

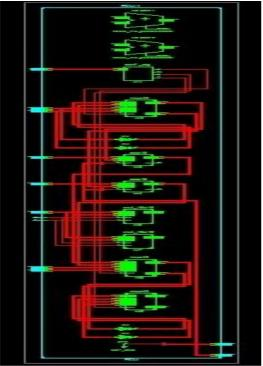
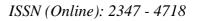


FIG.5 RTL



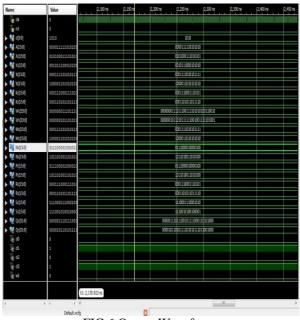


FIG.6 Output Waveform

V. CONCLUSION

In this brief, we introduced a flexible accelerator architecture that exploits the incorporation of CS arithmetic optimizations to enable fast chaining of additive and multiplicative operations. The proposed flexible accelerator architecture is able to operate on both conventional two's complement and CS-formatted data operands, thus enabling high degrees of computational density to be achieved. Theoretical and experimental analyses have shown that the proposed solution forms an efficient design tradeoff point delivering optimized latency/area and energy implementations.

REFERENCES

- [1] P. Ienne and R. Leupers, Customizable Embedded Processors: Design Technologies and Applications. San Francisco, CA, USA: Morgan Kaufmann, 2007.
- [2] P. M. Heysters, G. J. M. Smit, and E. Molenkamp, "A flexible and energy-efficient coarse-grained reconfigurable architecture for mobile systems," J. Supercomput., vol. 26, no. 3, pp. 283–308, 2003.
- [3] B. Mei, S. Vernalde, D. Verkest, H. D. Man, and R.Lauwereins, "ADRES: An architecture with tightly coupled VLIW processor and coarse-grained reconfigurable matrix," in Proc. 13th Int. Conf. FieldProgram. Logic Appl., vol. 2778. 2003, pp. 61–70.
- [4] M. D. Galanis, G. Theodoridis, S. Tragoudas, and C. E. Goutis, "A high-performance data path for synthesizing DSP kernels," IEEE Trans. Comput.-Aided Design Integr. Circuits Syst., vol. 25, no. 6, pp. 1154–1162, Jun. 2006.
- [5] K. Compton and S. Hauck, "Automatic design of reconfigurable domainspecific flexible cores," IEEE Trans. Very Large Scale Integr. (VLSI)Syst., vol. 16, no. 5, pp. 493–503, May 2008.
- [6] S. Xydis, G. Economakos, and K. Pekmestzi, "Designing coarse-grain reconfigurable

architectures by inlining flexibility into custom arithmetic data-paths, "Integr., VLSI J., vol. 42, no. 4, pp. 486–503, Sep. 2009.

- [7] S. Xydis, G. Economakos, D. Soudris, and K. Pekmestzi, "High performance and area efficient flexible DSP datapath synthesis," IEEE Trans. Very Large Scale Integr. (VLSI) Syst., vol. 19, no. 3, pp. 429–442, Mar. 2011.
- [8] G. Ansaloni, P. Bonzini, and L.Pozzi, "EGRA: A coarse grained reconfigurable architectural template," IEEE Trans. Very Large ScaleIntegr. (VLSI) Syst., vol. 19, no. 6, pp. 1062–1074, Jun. 2011.
- [9] M. Stojilovic, D. Novo, L. Saranovac, P. Brisk, and P. Ienne, "Selective flexibility: Creating domainspecific reconfigurable arrays," IEEE Trans. Comput.-Aided Design Integr. Circuits Syst., vol. 32, no. 5, pp. 681–694, May 2013.
- [10] T. Kim and J. Um, "A practical approach to the synthesis of arithmetic circuits using carry-saveadders," IEEE Trans. Comput.-Aided Design Integr. Circuits Syst., vol. 19, no. 5, pp. 615–624,May 2000.
- [11] A. Hosangadi, F. Fallah, and R. Kastner, "Optimizing high speed arithmetic circuits using three-term extraction," in Proc. Design, Autom. Test Eur. (DATE), vol. 1. Mar. 2006, pp. 1–6.
- [12] A. K. Verma, P. Brisk, and P. Ienne, "Data-flow transformations to maximize the use of carry-save representation in arithmetic circuits," IEEE Trans. Comput.-Aided Design Integr. Circuits Syst., vol. 27, no. 10, pp. 1761–1774, Oct. 2008.



Penumala Swathi is PG Scholar, Dept of ECE, St.Mary's womens engineering college, Budampadu,Guntur,AP. Her areas of interests are VLSI Design and Verilog HDL. E-mailid: Swathip043@gmail.com.



Venkata Rao Param is Asst.Prof,Dept of ECE, St.Mary's womens engineering college, Budampadu,Guntur,AP. His Areas of interests are Low power VLSI and FPGA Design. E-mail id: vnk333@gmail.com.